



DRAWING TITLE
SCHOOL TYPE
KEY LEARNING / SUPPORT AREA

Support Frame for Benchtop Secondary HS440 Special Education Learning Unit (BD/CD/ED)

## LOCATION

HS440.01

General Learning Space

- BD/CD/ED

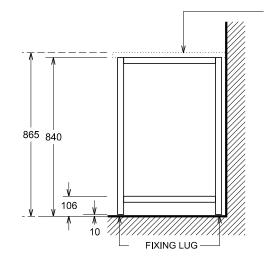
## SPECIFICATION REF

Metalwork

## **NOTES**

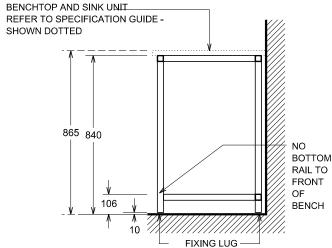
Guide only; do not us as a construction detail

No bottom rail to front of bench



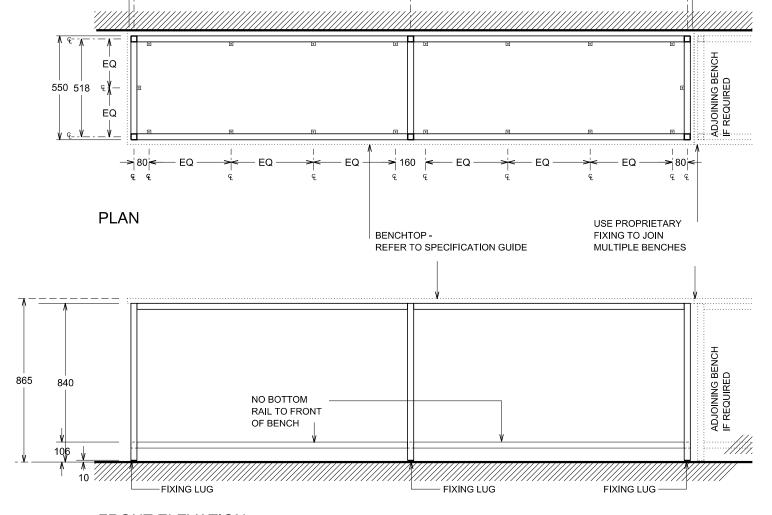
**END ELEVATION** 

FΩ



**SECTION** 

FΩ



2980

## FRONT ELEVATION