



DRAWING TITLE
SCHOOL TYPE
KEY LEARNING / SUPPORT AREA

Support Frame for Benchtop Secondary HS430 Special Education Learning Unit (IO/IS/P)

LOCATION

HS430.10

Practical Activities Area

- IO/IS/P

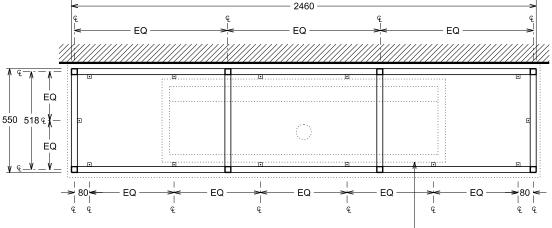
SPECIFICATION REF

Metalwork

NOTES

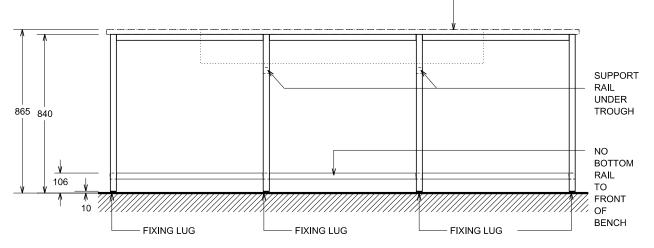
Guide only; do not us as a construction detail

No bottom rail to front of bench

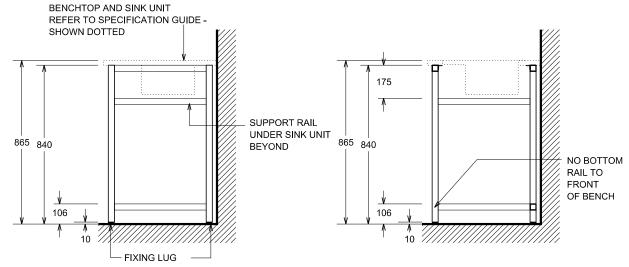


SUPPORT FRAME - PLAN

BENCHTOP AND SINK UNIT REFER TO SPECIFICATION GUIDE



SUPPORT FRAME - FRONT ELEVATION



SUPPORT FRAME - END ELEVATION

SUPPORT FRAME -SECTION THROUGH TROUGH

1:20 @ A4 0 0.2 0.4 0.6 0.8m

CROWN COPYRIGHT STATE OF NEW SOUTH WALES