

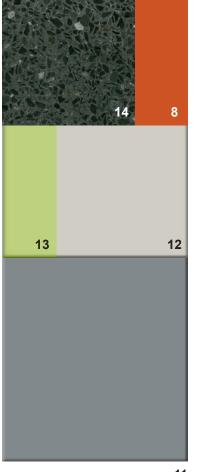


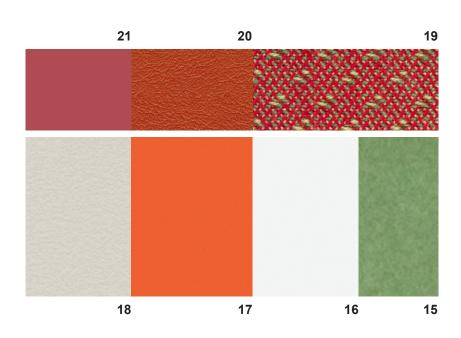
Communal Hall & Canteen

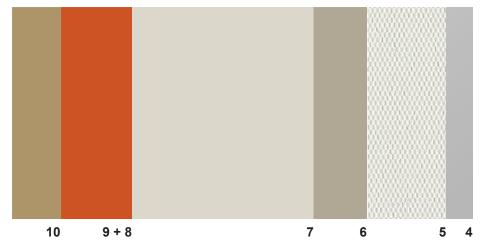
Design Guide | Colours & Finishes Schedule


LEGEND

- 1 TIMBER FLOORING
- 2 SHEET FLOORING
- 3 FACE BRICK INTERNAL
- 4 LOUVRES + WINDOW FRAMES
- 5 BLINDS
- 6 DOOR FRAMES, SKIRTING,
 - WINDOW REVEALS
- 7 WALL PAINT GENERAL
- 8 PAINT DOORS / CUBICLE DOORS
- 9 PAINT SIDE WALL PANELS
- 10 PAINT FRONT + REAR WALL
- 11 FLOOR TILE
- 12 WALL TILE GENERAL
- 13 WALL TILE FEATURE
- 14 TERRAZZO PARTITIONS
- 15 PINBOARD FRAMED
- 16 LAMINATE BENCHTOP
- 17 LAMINATE GENERAL
- 18 LAMINATE FURNITURE
- 19 UPHOLSTERY FABRIC
- 20 UPHOLSTERY VINYL
- 21 POLYPROPYLENE CHAIRS









11 2





INTERNAL FINISHES SCHEDULE - SCHEME A

COMMUNAL HALL & CANTEEN

NOTE: Alternative manufacturer may be used for paint selection

> This schedule does not include site works beyond the building envelope e.g. paving, covered walkway links and so forth.

ELEMENT (MATERIAL)	FINISH	COLOUR	DESCRIPTION
Communal Hall			
Face brick walls	Face Brick, Austral Symmetry	Asphalt	Refer CANTEEN for wall finish
Timber flooring and stairs	Tung Oil and sealer	Clear	Refer EFSG SG/ PAINTING
Nosing to stair treads	Contrasting timber	-	Timber floor finishing
Stair risers	Contrasting timber	-	iiiiisiiiiig
Timber skirting & window sills	Paint	Dulux Specifier Linseed P15B3	-
Ceilings – all rooms	Paint	Dulux Specifier White Duck Half Strength P16 BH1	Refer EFSG SG/ PAINTING
Fibre cement balustrade around Raised Platform	Paint	Dulux Specifier Osso Bucco P15.D5	Refer EFSG SG/ PAINTING
Fibre cement wall	Paint	Dulux Specifier	Refer EFSG
panels to rear and front of hall		Osso Bucco P15.D5	SG/ PAINTING
Fibre cement wall	Paint	Dulux Specifier	Refer EFSG
panels to sides of hall		Play School P09 H9	SG/ PAINTING
Rear wall to raised	Paint	Dulux Specifier	Refer EFSG
platform		Osso Bucco P15.D5	SG/ PAINTING
Plasterboard wall linings	Paint	Dulux Specifier White Duck Half Strength P16 BH1	Refer EFSG SG/ PAINTING





ELEMENT (MATERIAL)	FINISH	COLOUR	DESCRIPTION
Communal Hall			
Concrete floors	Steel trowel finish	Natural grey	Apply clear heavy duty epoxy coating on top
Sheet Flooring	Option 1	LimeWE1044	Refer EFSG
NB-may not match sample on colour board One option is to be	Safety flooring Pty Ltd , comcork Walkeasy 2.5mm		SG/ RESILIENT FINISHES
selected for the whole	Option 2	Tarasafe Ultra - Comfort 16db	Refer EFSG SG/ RESILIENT
building	Gerflor	Special Order	FINISHES
		Peridot	
Door frames	Paint	Dulux Specifier Linseed P15B3	Refer EFSG SG/ PAINTING
Doors	Paint	Dulux Specifier	Refer EFSG
		Play School P09 H9	SG/ PAINTING
Sectional overhead door	Blue Scope Steel Colorbond	Surfmist	Blue Scope Steel Custom Orb profile. Corrugations to be laid horizontally
Lighting & curtain bars and support fixings	Galvanised	Natural	-
Tactile Indicators	-	Blue	-
Louvres	Universal Anodisers Aluminium Anodised Hardcoat	Universal Satin Spanish Silver	-
Handrails and steel balustrades	Galvanised	Natural	-





ELEMENT (MATERIAL)	FINISH	COLOUR	DESCRIPTION
Boys, Girls Toilets, Access WC/Shower			
Face brick walls	Face Brick, Austral Symmetry	Asphalt	Generally to Boys & Girls WC
Access Wall Tiles Generally	Johnson Tiles	Granite 200 x 200mm	Johnson Tiles
Access WC Wall tiles from FFL to ceiling To Basin Wall ONLY	Classic Ceramic Tiles	In Pistachio Square 200 x 200mm	Classic Ceramic Tiles
Floor tiles & coved skirting tile to suit to Toilets	Artedomus – Antila	3615 70 x 145mm	Artedomus
Floor tiles to Access WC/Shower	Artedomus – Antila	3615 Textured Finish 70 x 145mm	Artedomus
Terrazzo partitions	Terrazzo Australian Marble	781 C Small Aggregate Black	-
Splashback Tiles to Boys & Girls WC basins	Classic Ceramic Tiles	In Pistachio Square 200 x 200mm	Classic Ceramics
Cubical doors	Paint	Dulux Specifier Play School P09 H9	Refer EFSG SG/ PAINTING. Nominated brands match to colour
Ceiling	Paint	Dulux Specifier Vivid White PW1 H9	
Shower curtain to Access WC shower	-	White	Refer to EFSG SG/ MISCELLANEO US FURNITURE
			Curtain & track for shower area/access
Louvres	Universal Anodisers Aluminium Anodised Hardcoat	Universal Satin Spanish Silver	-





ELEMENT (MATERIAL)	FINISH	COLOUR	DESCRIPTION
Canteen & Office Store	•		
Sheet Flooring	Option 1	LimeWE1044	Refer EFSG
NB-may not match sample on colour board One option is to be	Safety flooring Pty Ltd , comcork Walkeasy 2.5mm		SG/ RESILIENT FINISHES
selected for the whole building	Option 2	Tarasafe Ultra - Comfort 16db Special Order	Refer EFSG SG/ RESILIENT FINISHES
	Gerflor		
		Peridot	
Walls generally	Low Sheen Latex Paint	Dulux Specifier	Refer EFSG SG/ PAINTING
rendered and painted		Half Strength White	
walls		Duck P16 B1 H	
Ceilings	Paint	Dulux Specifier	
		Half Strength White Duck P16 B1 H	
Window frames, sashes & mullions	Universal Anodisers Aluminium Anodised Hardcoat	Universal Satin Spanish Silver	-
Splashback tiles	Classic Ceramics	In Pistachio Square	Classic Cereamics
		200 x 200mm	
Doors and servery shutters	Paint	Dulux Specifier	Refer EFSG SG/ PAINTING
		Play school P09.H9	
Steel door & servery shutter frames	Paint	Dulux Specifier Linseed P15B3	
Timber skirting Window sills	Paint	Dulux Specifier Linseed P15B3	
Blinds	Hunter Douglas Twilight	Chalk White	Hunter Douglas





ELEMENT (MATERIAL)	FINISH	COLOUR	DESCRIPTION	
Furniture Generally to	Furniture Generally to Hall & Canteen (including Office/Store)			
Canteen benchtop in preparation	Stainless Steel			
Canteen benchtops	Laminex Diamond Gloss Finish	White Gloss	Laminex	
Canteen bench carcase, doors and drawers	Laminex Flint Finish	Olympia Orange 370	Laminex	
Canteen bench carcase	Laminex Flint Finish	Olympia Orange 370	Laminex	
Canteen cosmic stool	Polypropylene	Red gum	Sebel	
Vinyl upholstery	Vinyl	Terracotta	Sebel	
Wool Upholstery	Macquarie Textiles , Pioneer	Apple	Sebel	
Student Chairs	Polypropylene	Red gum	Sebel	
Metal furniture	Powder Coating	Grey	Corporate Express	
Pinboard framed	Autex Vertiface	Lime	Corporate Express	
Laminate to furniture	Laminex Flint Finish	Oyster grey	Sebel	